

|| Volume 3 || Issue 6 || June 2018 || ISSN (Online) 2456-0774 INTERNATIONAL JOURNAL OF ADVANCE SCIENTIFIC RESEARCH

AND ENGINEERING TRENDS

On Summarization and Timeline Generation for Evolutionary Tweet Streams

Swapnali Laghane

Student, Department of Computer Science and Engineering CSMSS Chh. Shahu College of Engineering, Aurangabad, Maharashtra, India. swapnalilaghane16@gmail.com

Abstract— In this paper, we propose a new system of continuous generalization called Sumblr to solve the problem. Unlike traditional methods of adding documents, which focuses on small-scale and static data set, Sumblr designed to work with a dynamic stream, coming quickly and on a large scale of tweets. Our proposed structure consists of three main components. First, we offer Tweets Flow Algorithm online flowchart to create and maintain tweets statistical groups distilled into a data structure called a tweet-cluster-vector (TCV). Second, we developed a TCV-Rank addition technique for generating online reports and historical reports from arbitrary time periods. Third, we developed an effective method to detect the evolution of the subject, which follows changes based on the resume/volume to automatically generate a time series of tweets flows. Our tweets in real large-scale experiments demonstrate the efficiency and effectiveness of our framework.

In this article, a new structure is introduced, called Sumblr generalization (continuouS sUMmarization By stream cLusteRing). The structure consists of three main components: Sequence Module Sequence Clustering, Summing Module, and High-level generation timeline module. The current clustering module for tweets, we developed an efficient algorithm for tweets flow pooling, an online algorithm to efficiently group tweets with a single pass through the data. The module of the high-level sum compatible with the creation of two types of reports: online and historical reports. The core module generates a wires evolution algorithm for timeline detection. which uses online/historical summaries to generate schedule in real time/range timelines. The algorithm controls the amount of change during flow processing.

I INTRODUCTION

The growing popularity of microblogging services such as Twitter, Tumblr and Weibo led to an explosion of the number of short text messages. Twitter, for example, gets more than 400 million tweets per day, has become a valuable source of news, a blog, reviews and many others. Tweets, raw, while informative, can also be overwhelming. For example, finding a hot topic on Twitter can produce millions of tweets spanning several weeks. Even if the filtration is allowed, plowing through a lot of tweets for important content will be a nightmare, not to mention the huge amount of noise and redundancy you can find. To top it off, new tweets that meet the filter criteria can continuously come to an unpredictable rate.

A possible solution to the problem of information overload is abstracting. The summation is a set of CV documents consisting of several proposals. Clearly, a good resume should cover the main (or Sub) questions and has a variety of proposals to reduce redundancy. The summation is widely used in the presentation of content, especially when surfing users on the Internet with mobile devices have much smaller screens than PCs. Traditional approaches summary documents, however, are not as effective in the context of tweets of data and a lot of tweets as the fast and continuous nature of their arrival. Tweet Summary, therefore, needs functions that are significantly different from traditional abstracting.

However, implementing a continuous stream of resume tweets is not an easy task, since many tweets do not make sense, it does not matter, and noisy by nature because of the social nature of the tweet. In addition, tweets strongly correlate with their time being published and new tweets tend to arrive at a very fast rate. Therefore, a good solution for a continuous resume should consider the following three topics: (1) Efficiency-Tweet flows are always great in scale, therefore, the digest algorithm must be very effective; (2) Flexibility: should provide summaries of tweets of arbitrary lengths of time. (3) The development topic should automatically detect changes in subsections and the moments of their occurrence.

Unfortunately, existing methods of addition can not meet the above three requirements because they focus primarily on small, static data sets and therefore inefficient and scalable for large datasets and data flows. To provide a summary of any length, they will have to perform the iterative/recursive generalization of all possible time frames, which is unacceptable. Their final results are not time sensitive. Therefore, it is difficult to detect the evolution of the subject.

II LITERATURE REVIEW

C. C. Aggarwal et al. ware discussed fundamentally different for the grouping of data flows guided by the requirements, focused on the implementation philosophy. The idea is to split the clustering process into statistics. The online || Volume 3 || Issue 6 || June 2018 || ISSN (Online) 2456-0774 INTERNATIONAL JOURNAL OF ADVANCE SCIENTIFIC RESEARCH

UASRET Balline Journal

AND ENGINEERING TRENDS

component stores periodically detailed resumes and offline components that use only summary statistics. The offline component used by the analyst can use different inputs (for example, a time horizon or a number of clusters) in order to provide a quick understanding of the main groups in the data stream. The problems of efficient choice, storage and use of these statistics for a fast data flow are rather complicated. For this purpose, use the concept of pyramidal timing in conjunction with the micro-cluster approach. Our performance experiments on a number of sets of real and synthetic data illustrate the effectiveness, efficiency, and ideas provided by our approach [1].

T. Zhang et al. presented birch aggregation method BIRCH (Balanced Iterative Reducing and Clustering using Hierarchies) and shows that it is especially suitable for large databases. BIRCH gradually and dynamically groups the multidimensional input measurement data to try to create a cluster with the best quality with the available resources (i.e. limitations, memory and available time). BIRCH can usually find a good grouping of data with one scan and to further improve the quality by a few additional scans. BIRCH also the first clustering algorithm proposed in the database area for effective "noise" management (data points that are not part of the basic pattern) [2].

P. S. Bradley et al. suggested that the resolution of the data retained as much as possible, based on the size of the buffer memory allocated and the adequacy of the current model of clustering data. Structure, naturally, extends to simultaneously update several conglomerate models. They empirically evaluate public and synthetic data sets [3].

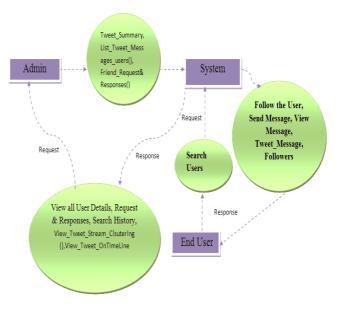
L. Gong et al. were focused on the problem of choosing custom functions for the text flow cluster. On the basis of the action of the function selection indexes adaptive, connecting with which the new clustering algorithm developed the text flows of the proposed method. In the clustering process, the threshold of the valid cluster index is used to automatically enable re-selection of objects to ensure the validity of the grouping. The experiment using the Reuters-21578 text set as the source text shows that it is reasonable that the clustering algorithm achieves high-quality results [4].

J. Zhang et al. proposed a probabilistic model for grouping documents online. They use non-parametric Dirichlet process simulation to a growing number of groups and use the general provisional model of the English language as the basic distribution processing for the generation of new groups. In addition, cluster uncertainty is modeled using Bayesian Dirichlet multivariate distribution. They used an empirical Bayesian method for the hyper parameters estimates based on the set of historical data. Our probabilistic model applied to the problem of detection of novelty in the detection and monitoring of subjects (TDT)

and is compared with the existing approaches in the literature [5].

III RESEARCH WORK

This study is carried out to check the technical feasibility, that is, the technical requirements of the system. Any system developed must not have a high demand on the available technical resources. This will lead to high demands on the available technical resources. This will lead to high demands being placed on the client. The developed system must have a modest requirement, as only minimal or null changes are required for implementing this system.





Flow Chart 1:User

User- In this module, there are n numbers of users are present. User should register before doing some operations. And register user details are stored in user module. After registration successful he has to login by using authorized user name and password. Login successful he will do some operations like view or search users, send friend request, view messages, send messages, anomaly messages and followers.

Search Users- The user can search the users based on users and the server will give response to the user like User name, user image, E mail id, phone number and date of birth. If you want send friend request to particular receiver then click on follow, then request will send to the user.

Messages- User can view the messages, send messages and send anomaly messages to users. User can send messages based on topic to the particular user, after sending a message that topic rank will be increased. Then again another user will also re-tweet the particular topic then that topic rank will increases. The anomaly message means user wants send a message to all users.

Followers- In this module, we can view the followers' details with their tags such as user name, user image, date of birth, E mail ID, phone number and ranks.

|| Volume 3 || Issue 6 || June 2018 || ISSN (Online) 2456-0774 INTERNATIONAL JOURNAL OF ADVANCE SCIENTIFIC RESEARCH

AND ENGINEERING TRENDS

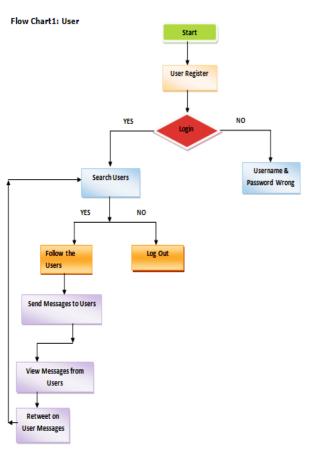


Figure 2: User Flow Chart

Flow Chart 2:Admin

Admin- In this module, the Admin has to login by using valid user name and password. After login successful he can do some operations such as search history, view users, request & response, all topic messages and topics.

Search History- This is controlled by admin; the admin can view the search history details. If he clicks on search history button, it will show the list of searched user details with their tags such as user name, searched user, time and date.

Users- In user's module, the admin can view the list of users and list of mobile users. Mobile user means android application users.

Request & Response- In this module, the admin can view the all the friend request and response. Here all the request and response will be stored with their tags such as Id, requested user photo, requested user name, user name request to, status and time & date. If the user accepts the request then status is accepted or else the status is waiting.

Topic Tweet Messages- In this module, the admin can view the messages such as emerging topic messages and Anomaly emerging topic messages. Emerging topic messages means we can send a message to particular user. Anomaly emerging topic message means we can send message on a particular topic to all users and find the tweet stream clustering based on the topic by the end users, time line tweet streaming between two dates.

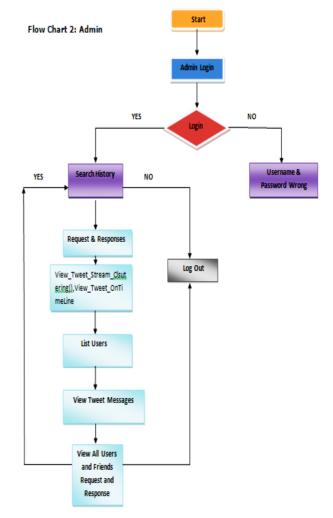


Figure 3 Admin Flow Chart

The purpose of the test is to identify errors. Testing is the process of trying to detect all possible errors or weaknesses in the work of the product. This provides a way to verify the functionality of components, nodes, aggregates and/or the final product. This is the process of implementing software designed to ensure that the software system meets its requirements and user expectations and does not fail so unacceptably. There are several types of tests. Each type of test meets the specific test requirements.

IV CONCLUSION

We proposed a prototype called Sumblr, which supports the current tweets report. Sumblr uses a clustering algorithm to compress the stream tweets TCVs and is supported in an online fashion. Then use the hash algorithm to generate a TCV-Rank summary of online and historical summaries with arbitrary time duration. The evolution of the theme can be detected automatically, which makes it possible to produce Sumblr dynamic lines to tweet streams for a time. The experimental results show the effectiveness and effectiveness of our method. For further work, we intend to develop a somewhat up-to-date version of Sumblr in a distributed system and evaluate it in the complete sets of large-scale data. || Volume 3 || Issue 6 || June 2018 || ISSN (Online) 2456-0774 INTERNATIONAL JOURNAL OF ADVANCE SCIENTIFIC RESEARCH AND ENGINEERING TRENDS

REFERENCES

- [1] C. C. Aggarwal, J. Han, J. Wang, and P. S. Yu, "A framework for\ clustering evolving data streams," in Proc. 29th Int. Conf. Very Large Data Bases, 2003, pp. 81–92.
- [2] T. Zhang, R. Ramakrishnan, and M. Livny, "BIRCH: An efficient data clustering method for very large databases," in Proc. ACM SIGMOD Int. Conf. Manage. Data, 1996, pp. 103–114.
- [3] P. S. Bradley, U. M. Fayyad, and C. Reina, "Scaling clustering algorithms to large databases," in Proc. Knowl. Discovery Data Mining, 1998, pp. 9–15.
- [4] L. Gong, J. Zeng, and S. Zhang, "Text stream clustering algorithm based on adaptive feature selection," Expert Syst. Appl., vol. 38, no. 3, pp. 1393–1399, 2011.
- [5] J. Zhang, Z. Ghahramani, and Y. Yang, "A probabilistic model for online document clustering with application to novelty detection," in Proc. Adv. Neural Inf. Process. Syst., 2004, pp. 1617–1624.